



WHERE LAND AND SEA FLOW TOGETHER.

The Coastline collection was inspired by natural transitions of land and water – ocean waves, sandy beaches, grassy marshes and rocky cliffs. Whether you want a relaxed atmosphere or vibrant energy, these subtle gradients will allow you to create spaces that organically connect and flow.







LEFT TRANSITION



NEUTRAL




RIGHT TRANSITION

COAST-TO-COAST GOES WALL-TO-WALL.

The modular system makes it easy to define spaces and incorporate wayfinding. Two distinct patterns, six neutrals and twelve colors offer ample diversity. Explore a variety of natural gradients as well as random layouts to achieve your design vision.









WE HONOR THE COASTLINE BY PROTECTING IT.

The Coastline collection is printed on ECONYL® yarn, which is made from reclaimed fishing nets, carpets, and nylon waste otherwise destined for our landfills and oceans. This recycled nylon has the same characteristics as nylon made from virgin raw material. Creating beautiful carpet using innovative science is at the core of our **M/PACT™ carbon neutral program**. Coastline is further proof that you don't have to sacrifice aesthetics to be a responsible global citizen.







AS COMFORTABLE AS WALKING BAREFOOT IN THE SAND.

Improve wellness in the workplace with WellBAC® cushion backing. It can reduce muscle strain by as much as 24% compared to hardback tiles, making a noticeable improvement to comfort in sit-to-stand environments. It absorbs 50% more noise than hardback which can reduce stress and improve concentration. Our cushion backing was even designed to be permeable, allowing water vapor to pass through and evaporate, eliminating the risk of moisture problems. Put simply, Coastline is the perfect combination of science and aesthetics.

COASTLINE IN LANDSCAPE COASTLINE IN LANDSCAPE



SCALLOP LND153-261



SCALLOP/LIGHTHOUSE LNT153-261/215-153 LNT215-153/153-261




LIGHTHOUSE LND215-153



PAMPAS GRASS LND153-144



PAMPAS GRASS/MUSSEL LNT153-144/209-263 LNT209-263/153-144




MUSSEL LND209-263



LIGHTHOUSE LND215-153



LIGHTHOUSE/SEABED LNT215-153/215-119 LNT215-119/215-153



SEABED LND215-119



ATLANTIC LND118-73



ATLANTIC/ROCKPOOL LNT118-73/153 LNT153/118-73



ROCKPOOL LND153



CRUSH LND5-15



CRUSH/PAMPAS GRASS LNT5-15/153-144 LNT153-144/5-15



PAMPAS GRASS LND153-144



ROCKPOOL LND153



ROCKPOOL/MARITIME LNT153/118-125 LNT118-125/153



MARITIME LND118-125

COASTLINE IN LANDSCAPE COASTLINE IN LANDSCAPE



SHORE LND96-65



SHORE/SANDBAR LNT96-65/254-15 LNT254-15/96-65



SANDBAR LND254-15



DUNE LND59-124



DUNE/SHORELINE LNT59-124/79-120 LNT79-120/59-124



SHORELINE LND79-120



SANDBAR LND254-15



SANDBAR/SEA OAT LNT254-15/59 LNT59/254-15



SEA OAT LND59



SANDPIPER LND250



SANDPIPER/GREY SEAL LNT250/133-13 LNT133-13/250



GREY SEAL LND133-13



PELICAN LND180



PELICAN/DUNE LNT180/59-124 LNT59-124/180



DUNE LND59-124



GREY SEAL LND133-13



GREY SEAL/ANEMONE LNT133-13/60 LNT60/133-13




ANEMONE LND60


COASTLINE IN SEASCAPE COASTLINE IN SEASCAPE




SCALLOP SEA153-261




SCALLOP/LIGHTHOUSE SET153-261/215-153 SET215-153/153-261



LIGHTHOUSE SEA215-153



PAMPAS GRASS SEA153-144



PAMPAS GRASS/MUSSEL SET153-144/209-263 SET209-263/153-144



MUSSEL SEA209-263



LIGHTHOUSE SEA215-153



SEABED/LIGHTHOUSE SET215-153/215-119 SET215-119/215-153



SEABED SEA215-119



ATLANTIC SEA118-73



ATLANTIC/ROCKPOOL SET118-73/153 SET153/118-73




ROCKPOOL SEA153



CRUSH SEA5-15



CRUSH/PAMPAS GRASS SET5-15/153-144 SET153-144/5-15



PAMPAS GRASS SEA153-144



ROCKPOOL SEA153



ROCKPOOL/MARITIME SET153/118-125 SET118-125/153



MARITIME SEA118-125

COASTLINE IN SEASCAPE COASTLINE IN SEASCAPE



SHORE SEA96-65



SHORE/SANDBAR SET96-65/254-15 SET254-15/96-65



SANDBAR SEA254-15



DUNE SEA59-124



DUNE/SHORELINE SET59-124/79-120 SET79-120/59-124



SHORELINE SEA79-120



SANDBAR SEA254-15



SANDBAR/SEA OAT SET254-15/59 SET59/254-15



SEA OAT SEA 59



SANDPIPER SEA250



SANDPIPER/GREY SEAL SET250/133-13 SET133-13/250



GREY SEAL SEA133-13



PELICAN SEA180



PELICAN/DUNE SET180/59-124 SET59-124/180



DUNE SEA59-124



GREY SEAL SEA133-13



GREY SEAL/ANEMONE SET133-13/60 SET60/133-13



ANEMONE SEA60



COASTLINE

Landscape / Seascape

ConstructionTufted, Textured Loop

Tile Size 50 cm x 50 cm (19.7" x 19.7")

Yarn Type ECONYL® Nylon

Stain Resist / Soil Release StainSmart®

Standard Backing PVC-Free WellBAC® Comfort Cushion Available with TractionBack®

Texture Appearance Retention Rating (TARR)

Severe Traffic End-Use Applications

Recommended Installation Methods





MONOLITHIC ASHLA



QUARTER-TURN



Scan to explore the collection story.

SUSTAINABLE FEATURES

Coastline is manufactured with WellBAC® Comfort cushion backing, and is certified NSF-140 Gold with 47.9% pre-consumer recycled content by total product weight. Coastline is also available with our NSF-140 Platinum backing option.

All Milliken modular carpets carry Environmental Product Declarations and Health Product Declarations, which contribute to LEED certification. Additionally, Milliken modular carpets carry Declare® transparency labels and comply with the Red List Imperative of the Living Building Challenge.TM















M/PACT carbon neutral products offset the raw materials and manufacturing carbon footprint* by using 3rd party Verified Carbon Standard Credits that support renewable energy and carbon reduction technologies to help fight climate change. When you choose M/PACT products, you can be sure your choice is carbon neutral.

TRACTIONBACK®

Simplify your modular installation with Milliken's patented TractionBack®, an innovative backing system that is faster, more cost efficient, and environmentally superior to wet adhesives and peel-and-stick carpet tile.

SHOWN ON THE COVER

(Front) Landscape in Shoreline LND79-120, Shoreline/Dune LNT79-120/59-124, and Dune LND59-124. Ashlar. (Back) Seascape in Anemone SEA60. Ashlar.

Images in this brochure and architect folder are approximate for color and pattern scale. Please use actual carpet samples to make your final selections.

*As calculated and verified A1-3 GWP through an ISO14025/ISO14040 compliant LCA and published in third party EPDs.